MAZU.

WEDGE COLLECTION






PRODUCT SPECIFICATIONS*

Material	Powdercoated Aluminium
Size	Medium: Ø560 x 650 MM Large: Ø800 x 850 MM Extra Large: Ø1000 x 1020 MM
Weight	Medium: 13 KG Large: 22.5 KG Extra Large: 32.5 KG
Power consumption	max. 150 W
Voltage	100-240 VAC - 50Hz
Connection	Hardwired, G3x1 mm ² type H05RN-F recommended
Light source	Custommade LED, 14,4W/m, 140LED/m, 2700K, 24VDC CRI>85, Beam Angle 270°
Classification	Ingress protection IP65 (LED) CE Marking, EMC, LVD All components are CE and uL certified*
Maintenance	Maintenance free , wipe fresh stains with a damp cloth
Warranty	Extended warranty of 5 year after registration

* custom solutions on request, ask us about it!

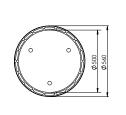
FINISHES



W: www.thisismazu.com E: info@thisismazu.com T: +32 3 846 6000

MAZU.

WEDGE COLLECTION

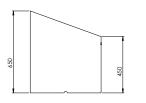


0

840

740

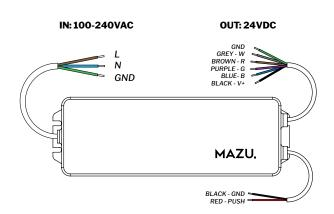
33

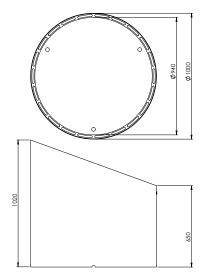




Specifications	WiFi + Bluetooth + 2.4G wireless transmission technology, low power consumption
Dimmer	Fully Dimmable, control brightness/ saturation
Classification	Ingress protection IP67 (DRIVER), CE Marking, EMC, LVD All components are CE and uL certified*
Control	App Remote Control (sold seperatly) Hardwired on existing system
Safety	The driver needs to be connected with waterproof connectors and provided with a reliable grounding

* custom solutions on request, ask us about it!





COMPATIBLE WITH



W: www.thisismazu.com E: info@thisismazu.com T: +32 3 846 6000