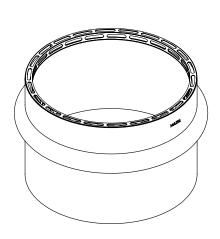
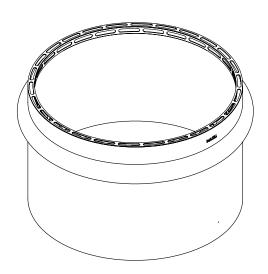
MAZU.

NAUTILUS COLLECTION





PRODUCT SPECIFICATIONS*

Material	Powdercoated Aluminium
Size	Large: Ø800 x 550 MM Extra Large: Ø1000 x 650 MM
Weight	Large: 23.5 KG Extra Large: 32.5 KG
Power consumption	max. 150 W
Voltage	100-240 VAC - 50Hz
Connection	Hardwired, G3x1 mm² type H05RN-F recommended
Light source	Custommade LED, 14,4W/m, 140LED/m, 2700K, 24VDC CRI>85, Beam Angle 270°
Classification	Ingress protection IP65 (LED) CE Marking, EMC, LVD All components are CE and uL certified**
Maintenance	Maintenance free , wipe fresh stains with a damp cloth
Warranty	Extended warranty of 5 year after registration

^{*} custom solutions on request, ask us about it!

FINISHES



LIGHT GREY



BRONZE C33



BL/BROWN C34



IVORY RAL 1013 HR



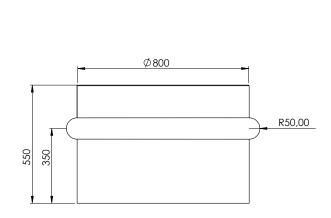
CUSTOM RAL

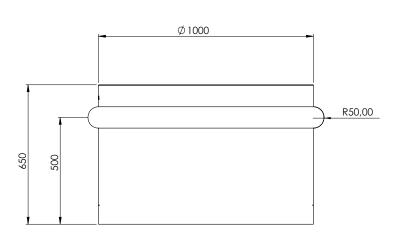
T: +32 3 846 6000

W: www.thisismazu.com
E: info@thisismazu.com

MAZU.

NAUTILUSCOLLECTION

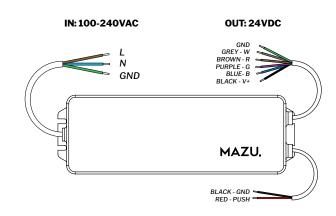




DRIVER SPECIFICATIONS*

Specifications	WiFi + Bluetooth + 2.4G wireless transmission technology, low power consumption
Dimmer	Fully Dimmable, control brightness/ saturation
Classification	Ingress protection IP67 (DRIVER), CE Marking, EMC, LVD All components are CE and uL certified*
Control	App Remote Control (sold seperatly) Hardwired on existing system
Safety	The driver needs to be connected with waterproof connectors and provided with a reliable grounding

^{*} custom solutions on request, ask us about it!



COMPATIBLE WITH



Amazon Alexa



Tuya Smart Home



Google Home



Casambi Custom solutions



DALI Custom solutions



Custom solutions

W: www.thisismazu.com
E: info@thisismazu.com

T: +32 3 846 6000